

Catalog #: Project:

1	v	n	ρ	٠
•	y	μ	U	٠
	-			


Date:

Notes:

3" Acrobat Shallow Plenum LED Downlight

IC/CP Shallow Plenum Housing

Round or Square / Trimmed or Trimless



Wattage ССТ **Delivered Lumens** Ffficacy 3000K 10W 858 lm 86 lpw 15W 3000K 1335 lm 89 lpw 3000K 1604 lm 80 lpw 20W

Lumens will vary depending on CCT, optic & lens option

Description

- Acrobat Air Tight IC/Chicago Plenum downlight delivers up to 1604lm through a 3" aperture with four optical distributions. Delivered lumens are maintained in different ceiling thicknesses.
- Driver, LED, and branch circuit are accessible from below ceiling when standard ERP driver is installed. eldoLED and Lutron drivers require above ceiling access.

Field Replaceable LED Light Engine

- 10W, 15W, or 20W LED with 2 SDCM binning
- 2700K, 3000K, 3500K, or 4000K at 90 CRI
- Field replaceable optics available in spot, narrow, flood, or wide flood
- 50,000 hours at 70% lumen maintenance (L70)

Field Replaceable Dimming Driver

- Power factor > 0.9, 50/60Hz
- 0-10V Dimming
- TRIAC & ELV dimming (120V only)
- Complies with IEEEC62.41 surge protection

Housing

18 gauge galvanized steel housing and junction box with $1/2^{\rm o}$ trade size knockouts. Includes universal butterfly brackets to accommodate C-Channel, adjustable bar

Housing Order Matrix (Example: A3-SP15S2730-B00-LCB-24)

hangers, and EMT. C-Channel is recommended for T-bar ceilings and must be ordered separately. Adjustable wood joist bar hangers are included.

Ceiling Thickness

- Standard collar accommodates 1/2" to 5/8" ceiling thickness.
- Extended collar accommodates 1/2" to 1-1/4" ceiling thickness.
- Ultra long collar accommodates 1/2" to 2" ceiling thickness.
- See line drawing for minimum plenum depth requirements.

Accessories

Accommodates up to two media accessories with frosted, solite, clear, and linear spread media. Accommodates one media when hex louver is selected. Media holder accessory required to fit media.

Shower Trim

Optional frosted, solite, or clear shower trim available. Suitable for wet location installations.

Reflector Options

• Round reflectors available in 5 different powder coated and specular finishes.

 Square reflectors available in 4 different powder coated finishes.

Flange Options

- Round and Square flanges available in 4 different powder coated finishes
- · Flanged, trim less, or wood ceiling options

Emergency

Remote emergency battery backup system available

Listing/Warranty

- Five (5) year limited warranty
- UL listed to US and Canadian standards for damp locations
- UL listed to US and Canadian standards for wet locations when shower trim is installed
- Meets ASTM E283 standards
- Meets CEC Title 24 JA8 High Efficacy LED requirements
 Can be used to comply with 2016 Title 24 Part 6 high
- Can be used to comply with 2016 Thile 24 Part 6 high efficacy LED light source requirements
 - CCEA approved Chicago rated



Туре	Wattage	Driver	CCT / CRI	Optic	Aperture	Collar Shape	Rev	Ceiling Thickness	Hanger Bar
A3-SP (IC/CP)	10 (10W) 15 (15W) 20 (20W)	120-277V)	27 (2700K / 90 CRI) 30 (3000K / 90 CRI) 35 (3500K / 90 CRI) 40 (4000K / 90 CRI)	30 (Narrow Flood) 50 (Flood)	-R (Round) -S (Square)	(blank) (Flanged) TL (Trimless) WC (Wood Ceiling)		(blank) (Up to 5/8") -1 (Up to 1-1/4") -2 (Up to 2")	(blank) (Standard) - LCB-24 (24"C-Channel) - LCB-48 (48"C-Channel)

1. Forward and reverse phase dimming at 120V only

Accessible from below ceiling

Trim Order Matrix (Example: A3-1RWH-WH-NL-00)

Trim	Aperture	Reflector Finish	Flange Finish	Optional Shower Trim	Rev
A3-1	R (Round) S (Square)	WH(White)CA³(Clear Alzak)BL(Black)SA(Satin Aluminum)BZ(Bronze)	(blank) (Trimless / Wood Ceiling) -WH (White) -BL (Black) -SA (Satin Aluminum) -BZ (Bronze)	-NL (No Lens - damp location) -FR (Frosted - wet location) -MP (Solite - wet location) -CL (Clear - wet location)	-00

3. Available in round aperture only

Optics

A3-10-OPTIC	(10° Spot)
A3-30-OPTIC	(30° Narrow Flood)
A3-50-0PTIC	(50° Flood)
A3-80-0PTIC	(80° Wide Flood)

Emergency Battery Backup

A3-HEX

A3-FR

A3-MP

A3-CL

A3-LS

EM-1000 (25W LED Remote Inverter) EM-1002 (10W LED Remote Emergency Driver EM-1003 (35W LED Remote Inverter) EM-1004 (50W LED Remote Inverter)

(Linear Spread Lens)

Accessories (Note: Media holder required) A3-MHLDR (Media Holder- required)

(Hex Louver)

(Solite Lens)

(Clear Lens)

(Frosted Lens)

Spec-00158 Revised 10/24/2022



3" Acrobat Shallow Plenum LED Downlight

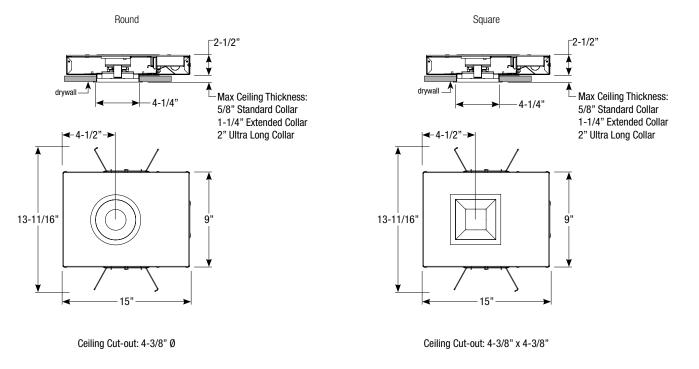
IC/CP Shallow Plenum Housing

Round or Square / Trimmed or Trimless

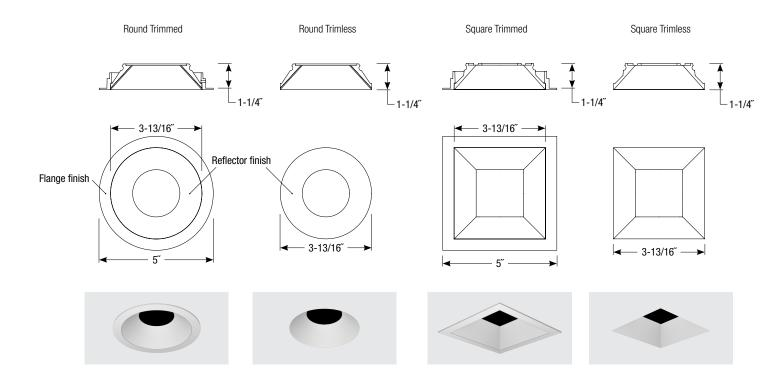
Type: Date:

Project: Notes:

Housing Dimensions



Trim Dimensions



Spec-00158 Revised 10/24/2022

